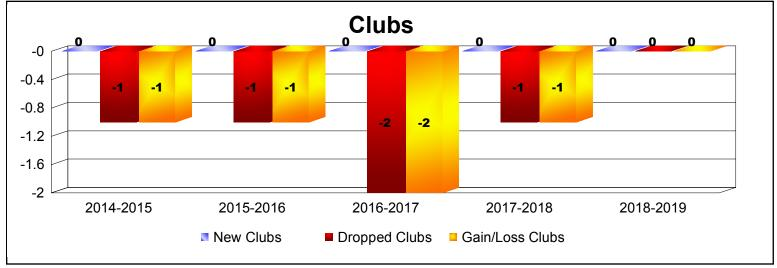
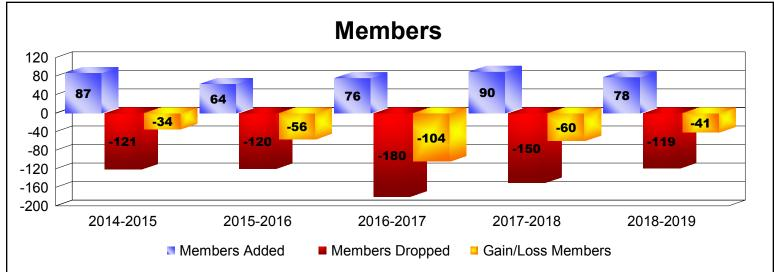
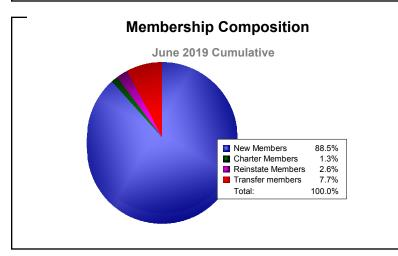
District 11 E2

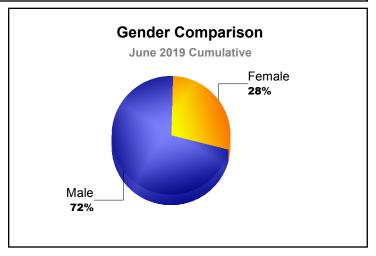
As of June 2019 Cumulative

| Year | New Clubs | Dropped Clubs | Gain/ Loss Clubs | New Members | Charter Members | Reinstate Members | Transfer Members | Total Member Added | Total Members Dropped | Gain/ Loss Members |
|-----------|--------------|------------------|------------------------|----------------|--------------------|----------------------|---------------------|--------------------------|-----------------------------|--------------------------|
| 2014-2015 | 0 | -1 | -1 | 67 | 0 | 14 | 6 | 87 | -121 | -34 |
| 2015-2016 | 0 | -1 | -1 | 59 | 0 | 5 | 0 | 64 | -120 | -56 |
| 2016-2017 | 0 | -2 | -2 | 66 | 0 | 3 | 7 | 76 | -180 | -104 |
| 2017-2018 | 0 | -1 | -1 | 83 | 0 | 4 | 3 | 90 | -150 | -60 |
| 2018-2019 | 0 | 0 | 0 | 69 | 1 | 2 | 6 | 78 | -119 | -41 |
| Average | 0 | -1 | -1 | 69 | 0 | 6 | 4 | 79 | -138 | -59 |









MBR0065 Page 1 of 1 10/3/2019 3:06:51PM